



Standard Colour Range

Our colour collection has been specially designed to help you put together the perfect colour palette for your door. Every home is different and our beautiful range of colours combines both muted heritage shades and bolder vibrant options, to harmonise with your home. Keeping your Ultimate Collection Composite Door looking good for years to come.

Our standard colour options are quite varied and can cover most tastes. Doors are white internally as standard. Oak and Rosewood effects are stained and lacquered.





Custom Colour Range

Composite Doors can also be colour matched to any specific RAL colour provided. There are over Our custom colour options below opens up a world of choice. The Ultimate Collection 2530 RAL colours to choose from, each choice includes a 10 year guarantee.



Traffic Green

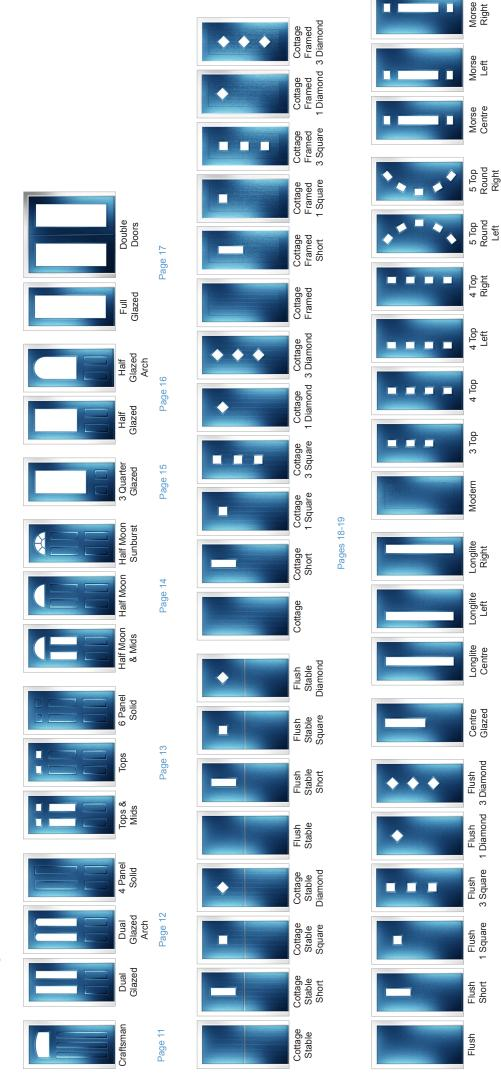
Pastel Violet

Rapeseed Yellow

Colours shown are for guidance only and are as accurate as photographic printed, a colour displayed on a digital device and a colour sprayed onto a and printing processes allow. There will be a difference between a colour

Ask your supplier to see The Ultimate Collection Composite Door colour swatch and colour image library for additional reference.

Door Styles



Frame Options



Standard PVC-U Frame

We offer a choice of Duraflex featured or Eurocell chamfered 70mm door framing options, delivering the flexibility to match door designs into most window systems. Choose either a smooth PVCu or woodgrain effect foiled frame.

The woodgrain effect is achieved with a special foil and is available in a variety of finishes, all of which can have the finish to both inside and outside or just to the outside. Finishes include: White PVCu (no foil), Rosewood, Golden Oak, Black, Anthracite Grey, Cream and White woodgrain.



Custom Frame

Page 23

Page 22

Page 21

Page 20

Pages 18-19

Colour-matched to the door with a special foil and paint finish. Different door/frame colours can be chosen to further personalise your door.

Our custom colours offer the same world of choice as the custom door colour range, in fact they are identical paint finishes. They are applied to a woodgrain effect foil to ensure an authentic look and feel. We also guarantee the paint finish on our frames for 10 years.

Cylinder Options

Standard Cylinders

Cylinders offer varying levels of security. Our 6-pin anti-drill/pick cylinder is one of the UK's biggest selling products and features protection to deter most amateur intruders.



'Keyed Alike' Cylinders

Any of our cylinders can be 'keyed alike' to another. So if you are replacing two doors and want to keep your key ring to a minimum by specifying keyed alike, for a small charge, one set of keys will lock 2 or more doors.





Ingenious Door Lock*

The Ingenious door lock features 4 opposing 'pincer' action hook sets, a centre hook deadbolt and a sprung latch. Manufactured from stainless steel, its construction is thoroughly tested to last a lifetime.





APECS AP Cylinder*

The APECS AP Cylinder is independently tested and a fully accredited 3 star security product with British Standard Institute TS007 accreditation. Capable of withstanding a variety of attack methods, this cylinder will deter the most determined burglars.



Thumb-Turn Cylinders

No key is needed to lock the door from the inside and so as well as convenience you have safety built-in, in the event of a fire. NHBC recommendations include the use of thumb turns on all new build houses.

Thumb-turn versions of our cylinders are available to choose and the same security upgrades also apply. Our high security Ingenious cylinder is available as Thumb-turn in both brass and nickel finish to suit your hardware choice.



Standard Thumb-Turn 3* Thumb-Turn

Locking Options

Autolock

The 'Autolock' option is an exceptional new development in lock design. Designed with the user in mind, it is immensely strong and so easy to use you don't even have to think about it.

Each of the top and bottom hook units are activated by the latch adjacent to it. Simply shutting a door with Autolock engages the hooks firmly into place, no required lever lifting to engage the locking mechanism.



There are two Autolock options. Both designed for the contemporary range of doors where bar handles, finger pulls or escutcheons are used instead of standard door handles. The Heritage Autolock positions the locking cylinder at a more traditional eye-level. The AV2 is situated slightly lower from the middle of the door.





Heritage

AV2



*Both Ingenious Lock & APECS AP Cylinder are required for the £5000 Guarantee



We are confident in the exceptional strength that the APECS AP and the ILH Duplex Lock offer when used together, that we are offering a break in guarantee of up to £5000 for your maximum peace of mind (T&Cs apply).

THIS MEANS THAT IF ONE OF THESE PRODUCTS FAIL AS A RESULT OF A BREAK IN, WE WILL GIVE YOU UP TO £5000 COMPENSATION.

(+)

(3)

(3)

4

APECS



INGENIOUS DUPLEX LOCK

PROVIDING OPTIMAL PEACE OF MIND, THE INGENIOUS DUPLEX MULTI-POINT LOCK RANGE FEATURES INTELLIGENTLY DESIGNED MULTI-POINT LOCK TECHNOLOGY. RECOGNISED BY THE POLICE AS OFFERING THE HIGHEST LEVELS OF SECURITY, IT FEATURES A STATE OF THE ART CENTRE GEARBOX AT ITS HEART AND THE MECHANISM OF THE LOCK IS PACKED WITH FEATURES THAT GIVE THE END USER COMPLETE PEACE OF MIND.

Rigorously tested and boasting impressive durability, this fantastic door lock features two sets of opposing hooks for added functionality allowing it to fit seamlessly into the door. An ergonomically designed hold back snib on the faceplate prevents accidental lock outs whilst the use of the very latest high specification materials and manufacturing techniques have been utilised to provide smooth, flawless operation. The Ingenious lock range is covered by a 10 year mechanical guarantee.



APECS AP CYLINDER

THIS CYLINDER HAS BEEN DEVELOPED TO OFFER THE HIGHEST LEVEL OF SECURITY AGAINST FORCED ENTRY CAUSED BY A RANGE OF METHODS, INCLUDING DRILLING, PLUG-EXTRACTION, PICKING, BUMPING AND LOCK SNAPPING - THE MOST PREVALENT METHOD OF ATTACK IN A BREAK-IN.

Designed with a unique sacrificial point, it is engineered to snap in a manner that doesn't allow further damage to the lock inside. Featuring an interlocking mechanism with a unique cam protection block and operable from inside when the lock is tampered with externally, it also comes with a 5-year guarantee for added peace of mind.

The APECS AP also benefits from a double locking mechanism with additional track rail pins and a patent pending ball-bearing connection which ensures additional operation smoothness and a strong fixing between the cylinder core and the cam.



Hardware Options


For the ultimate in bespoke doors and for the more discerning buyer, we offer our fully suited collection of top quality handles, letterboxes and door knockers in a range of colours. Spy holes, letters and numerals are also available. The Ultimate Collection comes with a 10 year mechanical guarantee.

Door Handles




Contemporary Handles

The contemporary range of door furniture includes; round and square pull bars, escutcheons, finger pulls and central knobs. The entire range is manufactured from 316 grade Stainless Steel for ultimate corrosion resistance.



Urn Door Knockers

Slimline Urn Door Knockers













Chrome

Gold White

Chrome

Gold

White







Contemporary Knockers







Black

Satin

Satin













Tungsten



Antique Black

Premium Letterplates



Door Hinges

The Ultimate Collection 2D hinge is adjustable both vertically and horizontally. Document Q and PAS 24 compliant requests include the hinge security bolt upgrade.









Black

Satin




White


Chrome

Optional Hinge Security Bolt

Side Panels, Flag & Top Lights

All Ultimate Collection Composite Doors can be supplied with side panels, flags and top lights. Each one is custom made to your required size, colour and either welded or coupled. What better way to maximise the light and make a statement to the entrance of your property.








Composite Side Panels Side panels can add the ultimate finishing touch to a grand entrance.


Your installer will be able to advise on sizes and limitations on configurations and designs. All of our colour options can be applied to both side panels and frames.





Textured Glass Options


All Ultimate Collection door styles can be supplied with clear glass or from our carefully selected patterned glass options. Pilkington textured glass offers numerous attractive styles, allowing light into internal rooms and still maintain a level of privacy.



Satin

All pattern images are the copyright © of Pilkington plc and are

reproduced by the permission of Pilkington plc.



Where innovation and structural integrity combine

Craftsman



Craftsman

The Craftsman door range offers traditional 1930's styling with all the modern day properties expected of a sophisticated and beautiful composite door.

The Craftsman door top section has decorative glazing panels that create visual interest and welcomes light into your home.



Trio Diamond



Colour: Sky Blue Glass: Oasis



Colour: Rosewood Glass: Trio Diamond



Colour: **Pastel Green** Glass: **Edge**



Colour: White Glass: Tate



Colour: Golden Oak Glass: Cameo

Dual Glazed







Dual Glazed

Dual Glazed Arch

4 Panel Solid

The Dual Glazed door range is a classic choice and remains popular with homeowners throughout the UK as their preferred door style. With a selection of glass options and colour choices, homeowners can personalise their door to make a beautiful welcome statement.

Clear and textured glass options (page 9), are also available.



Tri Line



Colour: Sky Blue Glass: Nordic



Colour: Red Glass: Oasis*



Colour: Wine Red Glass: Grace



Colour: Black Glass: Tri Line*



Colour: **Anthracite Grey** Glass: **Tate**



Colour: **Chartwell Green** Glass: **Edge***



Colour: **Dusky Pink** Glass: **Cameo**

Glass: Trio Diamond

Tops and Mids



Colour: Honey Beige Glass: Oasis



Colour: Turquoise Blue Glass: Polaris



Colour: Traffic Red Glass: Trio Diamond



Tops and Mids



Tops



6 Panel Solid

Tops and Mids is a variation of one of our most popular designs, with sophisticated door aesthetics. Two or four panel glass designs offer varying amounts of light and privacy.

Clear and textured glass options (page 9), are also available.



Oasis



Glass: Edge



Colour: Black Grey

Glass: Tate



Glass: Cameo

Half Moon and Mids



Half Moon and Mids



Half Moon



Half Moon Sunburst

Half Moon variants are a truly traditional design. The Half Moon feature is an elegant characteristic which is often chosen for its smooth lines.



Colour: **Distant Blue** Glass: **Oasis**



Colour: **Golden Oak** Glass: **Polaris**



Polaris



Colour: Mouse Grey Glass: Trio Diamond



Colour: **Honey Beige** Glass: **Edge**



Colour: Pastel Violet Glass: Tate



Colour: **Duck Egg** Glass: **Cameo**

3 Quarter Glazed





3 Quarter Glazed

The 3-Quarter door design has a feel of Art Deco. Stunning long glass designs make a real showcase and can maximise light to grace your home.



Cameo



Colour: Rosewood Glass: Trio Diamond



Colour: **Dahlia Yellow** Glass: **Edge**



Colour: Silk Grey Glass: Tate



Colour: Blue Glass: Cameo

Half Glazed



Half Glazed



Half Glazed Arch

Traditionally chosen as a back door design, modern glass styles can let light flood into the front of your home.



Colour: Slate Grey Glass: Nordic*



Colour: Purple Violet Glass: Grace



The integral blind is cleverly encapsulated within the insulated glass cavity of this door to provide a zero maintenance blind. The blind can be raised, lowered and easily tilted using the unobtrusive fingertip control on the edge of the frame. Say goodbye to tiresome dusting and hello to a beautifully controlled environment that you will love.



Colour: Sable Glass: Integral Blind*



Colour: **Ultramarine Blue** Glass: **Trio Diamond***



Colour: Red Violet Glass: Edge



Colour: **Pastel Blue** Glass: **Tate**



Colour: Olive Yellow Glass: Cameo

Full Glazed & Double Doors

Full Glazed



Colour: Golden Oak Glass: Satin



Colour: Cream

Glass: Tate - 3 Quarter Glazed, page 15



Colour: Anthracite Grey Glass: Crescent - 5 Top Round, page 22

All Ultimate Collection door styles and the glass options within each range (excluding Stable Doors), are available as a Double Door set.

Double Doors are only available with Ingenious door locks and Lever/Lever Handles.

Choose from our range of PVC threshold options, low aluminium thresholds are not compatible with Double Doors.



Double Doors (example in Full Glazed)

Colour: Red

Glass: Nordic - Longlite Centre, page 21



Pull Bars, Escutcheons, Finger Pulls and Central Knobs are not available with **Double or Full Glazed Doors.**

The centre mullion is available in our standard Blue, Red, Green, Black, White or Silver.

Stable Doors



Cottage Stable

Flush Stable

The Ultimate Collection composite door allows you to open the top section of the door to bring light into your home while keeping total security at the bottom. Choose either a Cottage or Flush door style as a solid door or include one of the three glass designs and glazing range from the Cottage Style.



Colour: Chartwell Green Glass: Edge - Diamond






Colour: Rosewood Glass: Oasis - Square



Colour: Pastel Blue Glass: Cameo - Diamond



Stable Kits and the Internal Latch are only available in Silver



Bullion



Colour: Wine Red Glass: Trio Diamond - Short



Colour: Azure Blue Glass: Bullion - Square

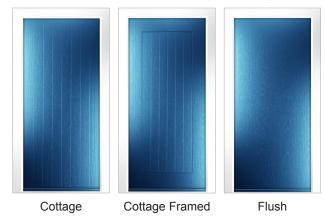
Cottage Styles



Colour: **Turquoise Blue** Glass: **Tate - Short**



Colour: Sky Blue Glass: Oasis - 3 Diamond



Cottage door designs are suitable for both front and back doors, designs are flexible, traditional as well as contemporary.

Choose either a Cottage, Cottage Framed or Flush door style. Have as a solid door or choose from the five glazing design options and the glass options within each range. Clear and textured glass options (page 9), are also available.



Colour: **Honey Beige**Glass: **Bullion - 1 Diamond**



Colour: Sable Glass: Cameo - 1 Square



Colour: **Dusky Pink**Glass: **Tate - 1 Diamond**



Colour: **Leaf Green** Glass: **Edge - Short**



Colour: **Red** Glass: **Edge - 3 Square**



Colour: Silk Grey Glass: Polaris - Short



Colour: Rosewood Glass: Cameo - Short




Colour: Blue Lilac Glass: Tate - 3 Square

Centre Glazed



Centre Glazed is a new addition to the Ultimate Collection range. A flush door with a centre pane combined with the hardware options available within the contempory door styles. See page 4 for door locking options.

Clear and textured glass options (page 9), are also available.



Oasis



Colour: **Dusky Pink** Glass: **Nordic**



Colour: **Traffic Red** Glass: **Oasis**



Colour: Black Glass: Grace



Colour: **Honey Beige** Glass: **Tri Line**



Colour: **Signal Violet** Glass: **Tate**



Colour: Slate Grey Glass: Edge



Colour: Rosewood Glass: Cameo


Colour: Blue

Glass: Trio Diamond

Longlite



Colour: Cream Glass: Nordic



Longlite is a bold and contemporary statement. A discerning choice for the modernist who wishes to let in light whilst making a real statement. See page 4 for door locking options. In-line and offset bar handles including Auto Lock and Escutcheon are dependent upon the door width.



Colour: **Distant Blue** Glass: **Deco**



Edge



Colour: Chartwell Green Glass: Trio Diamond



Colour: **Traffic Red** Glass: **Edge**




Colour: Mouse Grey Glass: Tate



Colour: Sable Glass: Tri Line

Modern and Top



The Ultimate Collection Modern, 3, 4 and 5 Top Round designs are the ultimate in contemporary door styling. Creative yet beautiful. The new addition Modern design is a sophisticated addition to the eclectic range. See page 4 for door locking options. In-line and offset bar handles including Auto Lock and Escutcheon are dependent upon the door width.



Colour: **Ultramarine Blue** Glass: **Crescent**



Colour: **Signal Violet** Glass: **Tate***



Colour: **Vermillion** Glass: **Bullion**



Colour: Anthracite Grey Glass: Edge



Colour: Blue Lilac Glass: Trio Diamond



Colour: **Pastel Green** Glass: **Nordic**



Colour: Light Grey Glass: Tri Line*



Colour: Wine Red Glass: Cameo

Morse







Morse Centre

Morse Left

Morse Right

Morse is a stunning contemporary design. Timeless elegance, enhanced with beautiful glass designs to create a very modern feel. See page 4 for door locking options. In-line and offset bar handles including Auto Lock and Escutcheon are dependent upon the door width.







Colour: **Azure Blue** Glass: **Grace**



Colour: Traffic Grey Glass: Trio Diamond



Colour: **Pastel Turquoise** Glass: **Edge**



Colour: **Traffic Green** Glass: **Tate**



Colour: Ruby Red Glass: Cameo







High precision manufacturing

We employ the strictest quality management system, going far beyond our BSI approved controls.

Fully wrapped and delivered by our dedicated fleet, allowing us to offer you guaranteed quality and service.

MIX

Paper from responsible sources

JAN2022